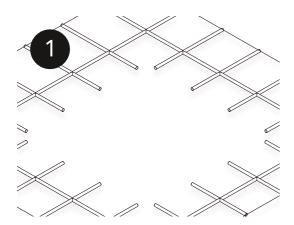
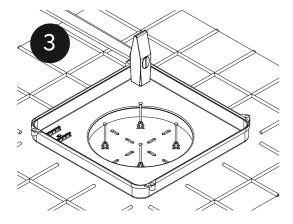
LOXONE

Concrete Back Box 7

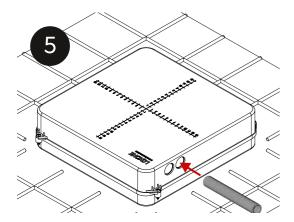
Type of construction: Concrete



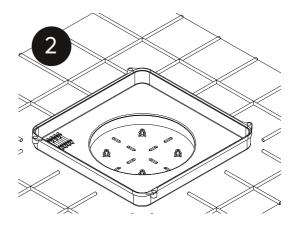
Determine desired location on the concrete formwork and cut out the steel reinforcement



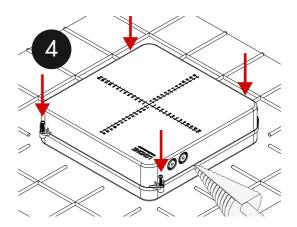
Fix the lower part of the box in place with 4x nails. (Take care that the nail head rests on the plastic dome)



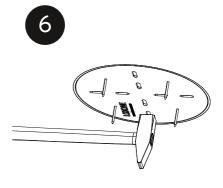
Connect the cable conduit. (Take care to avoid large gaps between back box and conduit)



Place the lower part of the box



Attach the upper part of the box with the 4x screws. Use a step drill to cut out the holes for the cable conduit



After concrete has set and the concrete formwork has been removed

- Remove any concrete that may have leaked into the box
- Remove the temporary cover
- · Remove any sharp plastic part